


HOLLAND PAVERS

















- · Larger than typical Hollands
- Smooth top, beveled edge, small auto-spacer
- Chroma Color produced; vibrant facemix layer
- · Available by pallet or band
- Suitable for paths, patios, pool decks, vehicular
- Use 6 x 12 Accent, American Brick or Cobble Stone pavers for borders and insets
- Use plate or roller compactor when compacting





Size	Dimensions	Face Area	Weight	Units/Band	Bands/Pallet	Units/Pallet	Pallet Weight
6cm	9 x 4 x 2-3/8" H	0.24 sq. ft.	7 lbs.	80	5 (19.6 sq. ft.)	400 (98 sq. ft).	2,785 lbs.
8cm*	9 x 4 x 3-1/8" H	0.24 sq. ft.	9 lbs.	56	5 (13.8 sq. ft.)	280 (69 sq. ft.)	2,560 lbs

Dimensions shown are nominal. Pallet square footage is accurate, layers and bands square footages have been rounded to nearest whole number.

*Special order, can be made in any color. Set-up fee and minimum quantity required, customer must take entire production run. Returns not allowed.



7200 Broadway Ave. N, Rochester, MN 55906 Phone: 507-288-8850 • Fax: 507-535-1487

rochestercp.com

