

Ter de

Keystone Product Catalog

Landscape Walls • Structural Walls • Outdoor Living

Keystone Compac® - Straight Split



Rochester Concrete Products is a third generation family business, with mortarless concrete manufacturing and construction expertise dating back to 1914. Rochester Concrete Products is proud to be a licensed manufacturer of Keystone Retaining Wall Systems LLC.

For over 30 years, Keystone Retaining Wall Systems has set the worldwide standard in soil retention, erosion control and innovative landscape solutions. By working with the finest network of manufacturers, product developers, engineers and sales professionals, Keystone ensures that its products and services offer the best site solutions for commercial, residential, DOT, industrial and municipal applications. Offering a broad portfolio of products, Keystone has the right solution for projects of all scale, from your dream backyard to the most challenging structural site.

Outdoor Living

Fireplaces & Fire Pits	. 6
Outdoor Kitchens	. 8
Benches, Columns & More	. 10

Landscape Walls


Visage®	. 13
Keystone Country Manor [®]	. 14
Stonegate [®] Country Manor	. 16

Structural Walls

Keystone Compac [®]	
Keystone Compac [®] - Hewnstone	
Keystone Standard [®]	

Please note: unit colors, dimensions, weight, and availability vary by manufacturer.





Outdoor Living

With Keystone, your backyard design options are almost endless. Use one, or multiple, project elements to take outdoor spaces from ordinary to extraordinary.

Stonegate[®] Country Manor

813 is

Gather around the fire.













Kitchens that sizzle.











Keystone Country Manor®

Make it extraordinary.














Landscape Walls

Small to Medium Walls • Terraces • Planters • Outdoor Elements

The 2-piece Visage delivers stunning aesthetics, design flexibility and simple installation.





Unit Corner Cap (finished on 2 sides) (finished on 3 sides) (finished on 2 sides)

	Height	Width	Depth	Weight
Unit	6"	16"/12"	8"	42 lbs
Corner	6"	16"/14"	8"	44 lbs
Cap	3"	8"	10"	19 lbs

See page 64 for required pins.

and the second Country Manor



Unit color, dimensions, weight & availability varies by manufacturer.







Beechwood

Bluestone

Santa Fe



Large



Small

Medium



2 Connection pins required per unit.

	Height	Width	Depth	Weight	Sets/Pallet	Sq.Ft./Pallet	
Large	6"	16"/14"	10"	65 lbs			-
Medium	6"	12"/10"	10"	51 lbs	24	33.84	
Small	6"	6"/4"	10"	24 lbs			

Small to Medium Free Standing/Retaining/Parapet Walls • Columns • Outdoor Living Elements



The best features of Country Manor combine with the refined appearance of cut stone for stunning results.



Unit color, dimensions, weight & availability varies by manufacturer.



Beechwood

Bluestone



Santa Fe



Large

Medium S

Small



2 Connection pins required per unit.

	Height	Width	Depth	Weight	Units/Pallet	Sq.Ft./Pallet	
Large	6"	14"/16"	10"	65 lbs			
Medium	6"	10"/12"	10"	51 lbs	24	33.86	
Small	6"	4"/6"	10"	24 lbs			

Small to Medium Free Standing/Retaining/Parapet Walls • Columns • Fire Pits • Fireplaces

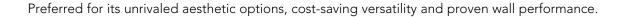




Structural Walls

Medium to Large Retaining Walls • Terraces • Heavy Load Applications • DOT







dimensions, weight & availability varies by manufacturer.



Brown

Gray



Sandstone




Straight Split

2 Connection pins required per unit.

	Height	Width	Depth	Weight	Units/Pallet	Sq.Ft./Pallet
Straight Split	8"	18"	12"	71-76 lbs	36	36
Corner	8"	15"	9"	200 lbs	20	20

Multiple Face Designs • Near-Vertical or Battered Setback Installation • Walls 50'h+ with Proper Engineering





Unit color, dimensions, weight & availability varies by manufacturer.



Beechwood

Santa Fe



Corner

Hewnstone


2 Connection pins required per unit.

	Height	Width	Depth	Weight	Units/Pallet	Sq.Ft./Pallet
Hewnstone	8"	18"	12"	78 lbs	TBD	TBD
Corner	8"	15"	9"	200 lbs	20	20

Beveled Face Adds Dimension • Near-Vertical or Battered Setback Installation • Walls 50'h+ with Proper Engineering



Unit's depth provides an engineered retaining wall solution with unrivaled structural stability.



Unit color, dimensions, weight & availability varies by manufacturer.



Brown

Gray

Sandstone





Straightface Corner

2 Connection pins required per unit.

	Height	Width	Depth	Weight	Units/Pallet	Sq.Ft./Pallet
Straight Split	8"	18"	21"	85-96 lbs	TBD	TBD
Corner	8"	15"	9"	200 lbs	20	20

Tall Walls • Critical Structures • Straight or Tri-plane Face • Near-Vertical or Battered Setback





Corporate Office 7200 N. Hwy 63 Rochester, MN 55906 Phone: (507) 288-8850 Fax: (507) 288-3810 W6558 Hwy 33 Juneau, WI 53039 Phone: 920-386-3333

N14665 Dickerson Ave. Thorp, WI 54771 Phone: 715-669-5552 3535 Bluff Drive Jordan, MN 55352 Phone: 952-492-3636



www.rochestercp.com



Keystone Retaining Wall Systems LLC 4444 West 78th Street • Minneapolis, MN 55435 (952) 897-1040 • www.keystonewalls.com

Follow us:

©2017 Keystone Retaining Wall Systems LLC - Patents Pending. • KSAllProducts - 117

Keystone Retaining Wall Systems LLC reserves the right to improve its products and make changes to its specification and design without notice. The information contained herein has been compiled by Keystone and to the best of its knowledge, accurately represents the Keystone product and how it may be used in the applications which are illustrated. Site conditions, including load pressures acting on the wall, soil types and drainage conditions, may vary. Final determination of the suitability of the product for the use contemplated and the manner of product use are the sole responsibility of the user. Good construction practices and local building codes require the use of an engineered design when constructing retaining walls or free-standing walls in many conditions. Structural design and analysis should be provided by a qualified engineer.